


# evorra pum

OEM HIGH-EFFICIENCY ELECTRONIC CIRCULATORS



Operating range: from 0.4 to 3.3 m3/h with head up to 6.9 metres

Liquid temperature range: from +2 °C to +95 °C

Standard power supply: single-phase 1x230 V~ 50/60 Hz

**Pumped liquid:** Clean, free from solids and mineral oils, not viscous, chemically neutral, close to the properties of water (max. glycol contents 30%) **Power supply cables and signal:** standard length 0.5 m or according to

Working pressure: 10 bar (1000 kPa)

Installation: with horizontal motor shaft

**TECHNICAL DATA** 

Protection rating: IP 44 Insulation class: F

customer's specifications.



in line with European directive of 2015 ErP 2009/125/CE (formerly EuP)

#### **APPLICATIONS**

Electronic pump with low energy consumption for hot water circulation, designed to satisfy the demands of the OEM market.

#### **ADVANTAGES**

Thanks to the advanced technology employed, the permanent magnet synchronous motor and the frequency converter, the new range of EVOSTA PWM circulators ensures high efficiency in all integrated applications, bringing appreciable benefits in terms of energy saving. For this reason the new EVOSTA PWM circulator is not only in line with European directive ErP 2009/125/CE (formerly EuP), but is also ready to meet the requirements of the same standard which will come into force in August 2015 (EEI  $\leq$  0.23). The circulator features an electronic device that detects the changes demanded by the system and automatically adapts the circulator performance accordingly, always ensuring optimal efficiency and minimum energy consumption.

The EVOSTA PWM circulator is able to cover pumps with a head of 4, 5 and 6 metres with a single model. In addition, it is a product that can simplify the user's work, thanks to a single sequential setting button and a breather plug used to degas the system and unlock the motor shaft.

The EVOSTA PWM series circulator can operate in 3 different modes:

• Proportional differential pressure



· Constant differential curve



Constant curve

Thanks to the internal protection of the m

ump does not require any form of external protection.

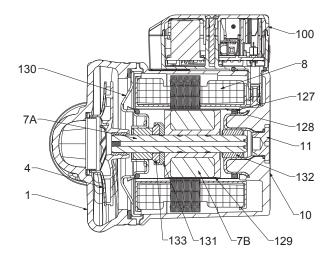
#### **CONSTRUCTION CHARACTERISTICS**


Single body consisting of a cast iron hydraulic part and motor with wet rotor. Motor casing in die-cast aluminium. Technopolymer impeller. Ceramic motor shaft mounted on graphite bushings lubricated by the pumped liquid. Rotor jacket, stator jacket and closing flange in stainless steel. Ceramic thrust ring. EPDM seal rings and brass breather plug. Thanks to the internal protection of the motor, the pump does not require any form of overload protection.



### MATERIALS

N°	DETAILS	MATERIALS
1	PUMP BODY	CAST IRON
4	IMPELLER	TECHNOPOLYMER
7A	MOTOR SHAFT	CERAMIC
7B	ROTOR	MAGNET
8	STATOR	-
10	MOTOR CASING	DIE CAST ALUMINIUM
11	BREATHER PLUG	BRASS
100	ELECTRONIC BOX	TECHNOPOLYMER
127	SEAL RING	EPDM
128	STATOR JACKET	STAINLESS STEEL
129	ROTOR JACKET	STAINLESS STEEL
130	CLOSING FLANGE	STAINLESS STEEL
131	THRUST RING SUPPORT	EPDM
132	BUSHINGS	GRAPHITE
133	THRUST RING	CERAMIC



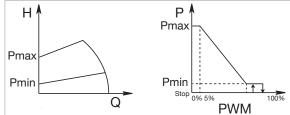




#### **OPERATING MODE**

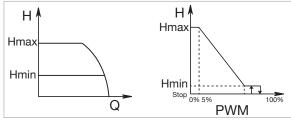
The PWM module allows the Evosta circulator to connect to an external control unit to perform the following modes:

#### ADJUSTMENT AT PROPORTIONAL PRESSURE



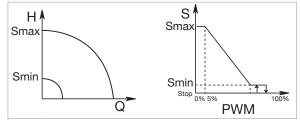
Adjustment of proportional pressure with variable setpoint between Pmin and Pmax depending on the PWM duty (default function)

#### ADJUSTMENT AT CONSTANT PRESSURE

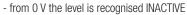


Adjustment at constant pressure with variable setpoint between Hmin and Hmax depending on the PWM duty (function present which must be set manually)

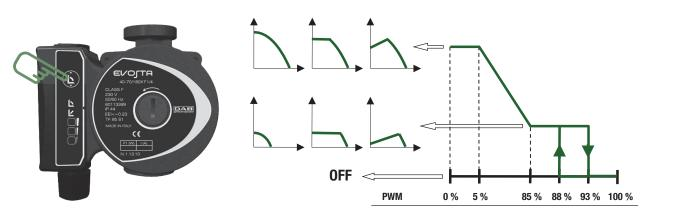
#### ADJUSTMENT AT CONSTANT SPEED



Adjustment at constant speed with variable setpoint between Smin and Smax depending on the PWM duty (function present which must be set manually)



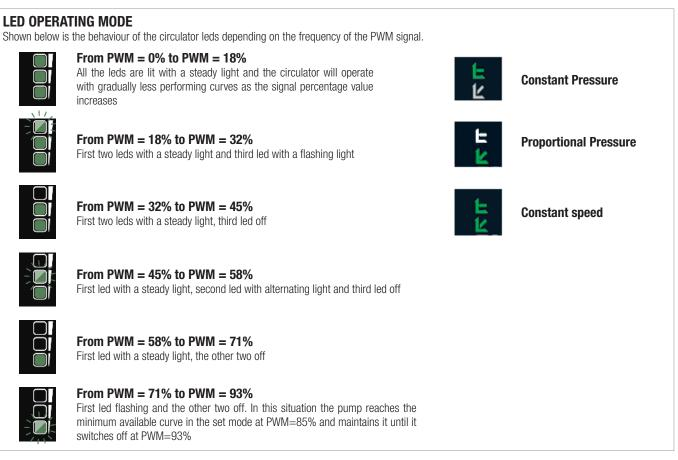
- from 5-15 V the level is recognised ACTIVE
- the minimum current of the active level is 5mA
- the operating frequency varies from 100 to 5000 Hz



PWM SIGNAL	CIRCULATOR OPERATION								
from 0% to 5%	The pump maintains the maximum curve among those available in the set mode (constant speed / proportional pressure / constant pressure)								
from 5% to 85%	The pump operates with gradually less performing curves until it reaches the minimum curve among those available at PWM = 85%								
from 85% to 93%	The pump maintains the minimum curve among those available in the set mode (constant speed / proportional pressure / constant pressure)								
from 93% to 100%	The pump remains off								
from 100% to 88%	The pump remains off and switches on again at PWM < 88%								



## OEM HIGH-EFFICIENCY ELECTRONIC CIRCULATORS



#### **ELECTRICAL CONNECTIONS**

The Evosta PWM is supplied as standard with a power supply cable and signal cable 0.5 metres long: **VERSION WITH A SINGLE CABLE:** 

- Configuration with single power + signal cable 5 X AWG22 comprising 5 wires for power supply + signal, with 80°C and maximum capacity 2 A

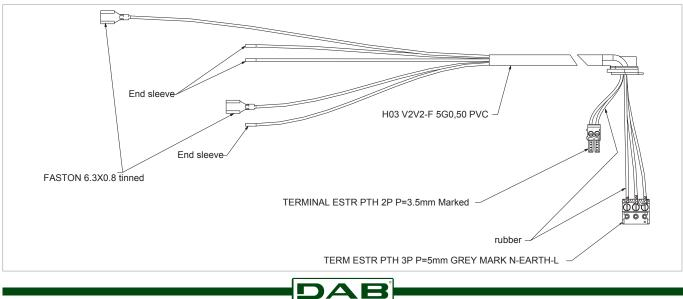
#### **VERSION WITH TWO CABLES:**

- POWER SUPPLY: cable type H03 V2V2-F 3G0,50 PVC (harmonised cable with rated V Uo/U of 300/300V; PVC insulation and sheath for temperatures of 90°C, flexible, composed of 3 leads of which 1 yellow-green with section 0.5 mm2 each). For uses up to 80°C the max. current capacity is 3 A.

- SIGNAL: cable type 2 X AWG22 PVC (American Wire Gauge -AWG- cable composed of 2 leads with section 0.35 mm2)

#### SPECIAL VERSION ON REQUEST:

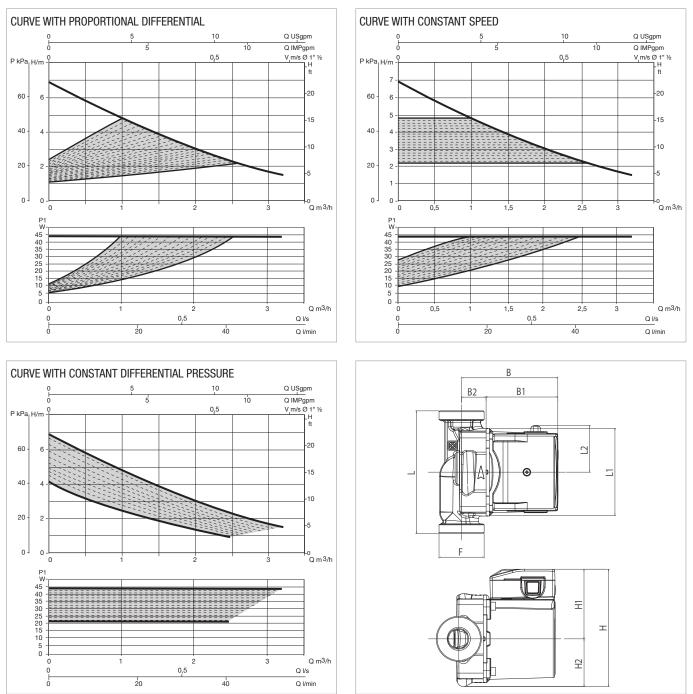
- Cable length, type, dimensions and temperature resistance according to customer's specifications.



ER•TECHNOLOG

#### **EVOSTA PWM - ELECTRONIC CIRCULATORS FOR DOMESTIC HEATING SYSTEMS – SINGLE WITH UNIONS**

Liquid temperature range: from +2°C to +95°C - Maximum working pressure: 10 bar (1000 kPa)



The performance curves are based on kinematic viscosity values = 1 mm2/s and density 1000 kg/m3. Curve tolerance according to ISO9906.

MODEL	CENTER	UNIONS ON REQUEST		VOLTAGE	P1 MAX	In	EEI*	MINIMUM SUCTION PRESSURE		
MUDEL	DISTANCE	STANDARDIZED	SPECIAL	50 Hz	W	А	CCI	ť°	90°	
EVOSTA 40-70/130 PWM	130	1" F	34" F - 11/4" M	1x230 V ~	6 44	0,08 0,38	EEI ≤ 0,23	m.c.a.	10	
EVOSTA 40-70/130 1/2" PWM	130	½" F	-	1x230 V ~	6 44	0,08 0,39	$EEI \leq 0,23$	m.c.a.	10	
EVOSTA 40-70/180 PWM	180	1" F	34" F - 11⁄4" M	1x230 V ~	6 44	0,08 0,38	$EEI \leq 0,23$	m.c.a.	10	

\* The reference parameter for the most efficient circulators is  $\text{EEI} \leq 0.20$ 

MODEL		14	11 12 R R1 R2 H		ц	H1	H2	F	PACK DIMENSIONS			VOLUME	WEIGHT		
MODEL	L		L2	B	B1	B2	п	пі	п2	Г	L	В	Н	m <sup>3</sup>	Kg
EVOSTA 40-70/130 PWM	130	93	59	102,5	76,5	26	124	73,5	50,5	1"1/2	135	135	150	0,0027	2,4
EVOSTA 40-70/130 1/2" PWM	130	93	59	102,5	76,5	26	124	73,5	50,5	1"	135	135	150	0,0027	2,4
EVOSTA 40-70/180 PWM	180	93	59	102,5	76,5	26	124	73,5	50,5	1"1/2	130	190	150	0,0037	2,8



#### **CONFIGURATIONS OF TERMINAL BOARD BOX AND CABLE OUTLET**





#### THE ECODESIGN DIRECTIVE (2009/125/EU)

#### 01. What is it?

With the EcoDesign Directive, the European Community proposes the decrease of environmental impact and the promotion of sustainable development. This strategy guarantees both an adequate supply of energy and the achieving of really sustainable development. The Directive's objectives go beyond simple provisions on energy efficiency, going so far as to consider the cost and impact of the whole life cycle of the product. Whether customers are end users or professionals, they will benefit not only from better products and a healthier environment, but also from the economic advantage, made possible through the rationalisation of energy resources.

The EcoDesign Directive defines a general overview with which manufacturers must comply. Its aims are to increase energy efficiency and reduce the negative impact of their products on the environment during their whole life cycle.

#### 02. Whom does it concern?

The EcoDesign Directive concerns both manufacturers and importers. Dealers and end users are therefore excluded from the field of application. Manufacturers are responsible for making products designed in such a way as to minimise their environmental impact. If the manufacturer cannot be identified, the importer becomes the person responsible for product conformity with regard to the EcoDesign Directive and the consequent implementing measures. In any case the importer must keep and make available the Declaration of Conformity and the technical documentation.

#### 03. What products?

La dThe EcoDesign Directive concerns a long list of finished products and, more precisely, in the world of electropumps it will involve the following families of products:

electric motors designed for operating as normalised/integrated, circulators for heating with a wet rotor and some types of centrifugal pumps.

The normalised/integrated electric motors affected are those from 0.75 to 375 KW, three-phase, 2-4-6 pole, surface motors, with supply voltage up to 1000 V and designed to operate in continuous duty (S1). Among DAB products, the categories of electropumps involved are centrifugal and/or self-priming surface pumps, normalised monobloc pumps, vertical pumps and in-line pumps.

As regards the circulator family, the directive applies to wet rotor/integrated circulators for heating/conditioning/solar applications with powers up to 2500 W.

In 2012 the EcoDesign Directive was integrated with the implementation of directive no. 547/2012, thanks to which the Minimum Efficiency Index (MEI) was introduced, a hydraulic efficiency index for pumps with axial intake, in-line pumps, multistage vertical pumps, and submerged pumps.


Circulator efficiency is measured with the Energy Efficiency Index (EEI): the lower the index, the higher the efficiency. Since 01.01.2013 it has no longer been possible to market circulators that do not have an Energy Efficiency Index of at least 0.27 or lower. As from 01.08.2015 the wet rotor circulators on the market must have an E.E.I. of 0.23 or lower.



L'efficienza dei circolatori viene misurata attraverso l'indice EEI, Energy Efficiency Index, il quale più è basso e migliore è l'efficienza. A partire da 01/01/2013 non è stato più possibile commericializzare circolatori che non abbiano un Energy Efficiency Index almeno minore o uguake a 0,27. A partire dal 01.08.2015 i circolatori a rotore bagnato in commercio dovranno presentare un EEI minore o uguale a 0,23.



## NOTES







Via Marco Polo, 14 - 35035 Mestrino (PD) Italy - Tel. +39.049.5125000 - Fax +39.049.5125950

#### www.dabpumps.com



## On-line product selection





#### DAB PUMPS LTD. Unit 4 and 5, Stortford Hall Industrial Park, Dunmow Road,

Bishops Stortford, Herts CM23 56Z - UK salesuk@dwtgroup.com Tel. +44 1279 652 776 Fax +44 1279 657 727



#### DAB PUMPS B.V. Brusselstraat 150

B-1702 Groot-Bijgaarden - Belgium info.belgium@dwtgroup.com Tel. +32 2 4668353 Fax +32 2 4669218



#### DAB PUMPS B.V.

Albert Einsteinweg, 4 5151 DL Drunen - Nederland info.netherlands@dwtgroup.com Tel. +31 416 387280 Fax +31 416 387299







 DAB PRODUCTION HUNGARY KFT.

 H-8800

 Nagykanizsa, Buda Ernó u.5

 Hungary

 Tel. +36 93501700

DAB PUMPS IBERICA S.L.

Avenida de Castilla nr.1 Local 14



#### DAB PUMPS POLAND Sp. z o.o. Mokotow Marynarska ul. Postępu 15C 02-676 Warszawa - Poland



DAB UKRAINE Representative Office Regus Horizon Park 4 M. Hrinchenka St, suit 147 03680 Kiev - Ukraine Tel. +38 044 391 59 43



OOD DWT GROUP Novgorodskaya str, 1, bld G, office 308 127576 Moscow - Russia info.russia@dwtgroup.com Tel. +7 495 122 00 35 Fax +7 495 122 00 36



#### DAB PUMPS INC.

3226 Benchmark Drive Ladson, SC 29456 - USA info.usa@dwtgroup.com Tel. 1-843-824-6332 Toll Free 1-866-896-4DAB (4322) Fax 1-843-797-3366



#### DWT SOUTH AFRICA

Podium at Menlyn, 3rd Floor, Unit 3001b, 43 Ingersol Road, C/O Lois and Atterbury street, Menlyn, Pretoria, 0181 - South-Africa info.sa@dwtgroup.com Tel. +27 12 361 3997 Fax +27 12 361 3137



#### DAB PUMPS CHINA

No.40 Kaituo Road, Qingdao Economic & Technological Development Zone Qingdao City, Shandong Province - China PC: 266500 info.china@dwtgroup.com Tel. +8653286812030-6270 Fax +8653286812210



DAB PUMPS DE MÉXICO, S.A. DE C.V. Av Gral Álvaro Obregón 270, oficina 355 Hipódromo, Cuauhtémoc 06100 México, D.F. Tel. +52 55 6719 0493

